

### **Hnefatafl Template**

Here is a board to play **Hnefatafl**, and some **counters**. You can **cut this board to play**, or, you can **make your own** by **drawing** out the board on a piece of paper or card.

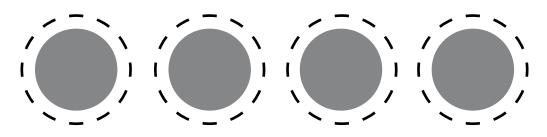


You can **cut out and use these counters**. **Attackers** get 8 counters, **Defenders** get 4 counters and the **King** gets 1 counter.

Attackers x 8



**Defenders x 4** 



King x 1






### Starting a game

Begin by setting up the board with the **King** in the **centre square** with the **four Defenders** around it. Arrange the **eight Attackers** in lines to make a **cross shape** as shown in the **diagram**.

The **Defenders** will **win** if they get the **King** to escape the **Attackers** by moving off the **battlefield** to a **corner square**.

The **Attackers** will **win** if they **capture** the **King**!



#### Movement

The Attackers have the first move.

All pieces can move **up or down** and **across** the board as far as they wish, but they **cannot move diagonally**.

You **cannot move over** or **through** an opponent's piece.


**Only** the **King** can move into a **corner square**.

Both sides can move over the central square but cannot stop in it.

Once the **King leaves the centre square** they **cannot return there**.

### Did you know?

This version of **Hnefatafl** is a **7X7 board** and is **based on** the **wooden board game** found at **Ballinderry Crannóg**. **Hnefatafl** can be played on **bigger boards** of **11X11** with **more pieces**.

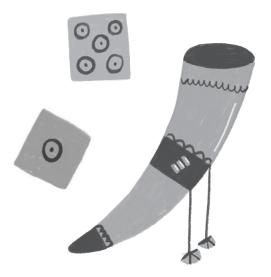


# **Capturing Pieces**

To capture an enemy piece you must 'flank' or surround them by having two of your pieces on opposite sides of it.

The centre (if empty) and corner squares can also be used as an extra Attacker or Defender if you 'pin' your enemies' piece between one of your pieces and one of these squares.

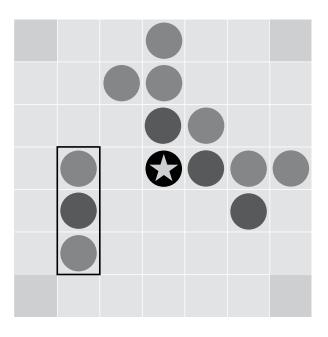
The **King** is **captured** in the same way as other pieces **unless** they are **next to**, **or in**, the **centre square**. If they are **in** the **centre square** they must be **flanked** on all **four sides**. If they are **next** to the **centre square** they must be **flanked** on **three sides** using the **centre square** as an **extra Attacker**.



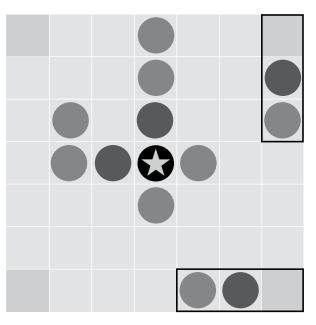
#### Find out more

To find out more about **Hnefatafl** and other **board games and pastimes in the past**, make sure you check out our '**Pastimes; A trail of ancient board games and hobbies**'. Download from **www.museum.ie** 

# 'Flank'



'Pin'





Archaeology